International allotment booking guide

Adding functionality to create a better online experience.



Allotment bookings

1. Log into your account on **gantasfreight.com**.



New to freight

Freight services

Pets

Terminal locations

Freight

Username

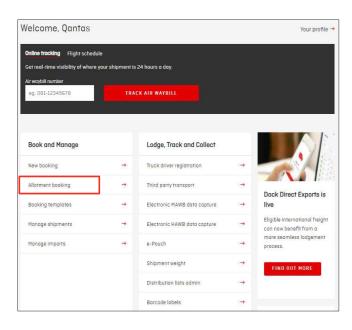
Moving freight to, from and around Asia?

Gurbartor Ada routes will help get your freight further in Adia.

NORE INFO HERE

To make an international booking, you must have login privileges. Request access by contacting freight@qantas.com.au.

2. In 'My Freight', select 'Allotment booking'.



If your company has access to allotment bookings and you don't see this option, you have not been granted access. Please contact freight@qantas.com.au.

3. A monthly calendar of your allotments will be displayed.



Allotment key:

- Empty green symbol: allotments that are completely available for booking.
- Partially-filled green symbol: allotments that are partially booked.
- Grey symbol: allotments that are fully booked and are not available for additional bookings.
- Red strikethrough circle symbol: your previously booked allotment is unused and has been released based on the agreed release time. Contact your Account Manager for further information.

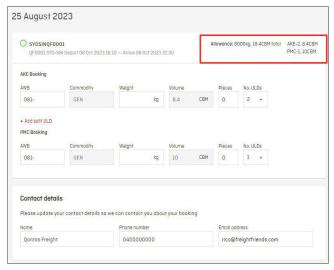
New allotment bookings

1. View allotment allocation Select date for allotment booking.

View allotments for a 45 day period. Create a new allotment booking within your agreed release time. Any unused allotment allocation will be released based on the agreed time. Contact your Account Manager for further information.

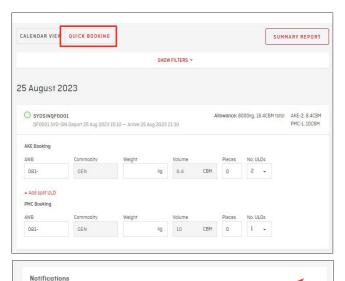


Enter booking details. The allotment allowance and breakdown will be displayed.



2. Book allotment

Allotments can also be booked through the 'Quick booking' option.



Agree to the conditions, then click 'Book'.

To choose which notifications you want to receive for your freight, go to Manage Shipments



Confirmation with AWB details.A confirmation message will appear.



A calendar with more allotment bookings will also appear.

Hen	Tat .	Test .	Thi .	Ri	Ser	Sun
				O POSMOFOREI	O PERMONENT	O POSMOTOR
4	S DESAUTON	6 Prosworoom	7	a populyroon	9 PERMITTEE	10 DESPAYOR
п	D.	13	и	В	и	u u
	© Printerproots	O popus/con	O DESKOPOUS	O prosworces	O DESMONOCE	O DESMONDE
10	29 (D)	20 0 019840/0001	TO DESIROFORM	22	20 DESINGNOSS	O DEBROPOSE
35	26 O 3/25Mg/0001	27 D 1725NGF0001	29 (C) (1/20)Ag/(COS)	29 Drosedvoor	30 Sirging/cool	

You will receive default notifications for Allotment bookings: 'Accepted', 'Departed' and 'Ready for collection'. Notifications can be updated in 'Manage Shipments'.



Amend allotment bookings

- **1.** Select allotment booking to amend, then click 'Edit' to make changes.
- 25 August 2023

 SYDSINGF0001
 QF0001 SYD-SIN Deport 25 Aug 2023 15:10 Arrive 25 Aug 2023 21:30

 Allowance: 8000kg, 18.4CBM total AKE-2, 8.4CBM PMC-1, 10CBM

 AVB Commodity Weight Volume No. Pieces

 OB-68977930 GEN 10kg 8.4CBM 2 AKE-2 CONFIRMED

 Contact details

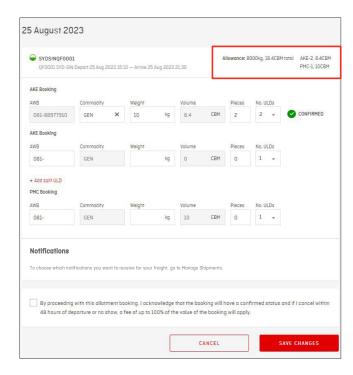
 Please update your contact details so we can contact you about your backing

 Nome Phone number Email address

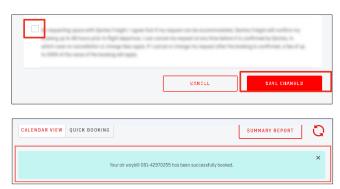
 Qantas Freight 0400000000 rico@freightfriends.com

 Notifications

 To choose which notifications you want to receive for your freight, go to Manage Shipments.
- **2.** Update weight or pieces. The allotment allowance and breakdown will be displayed.

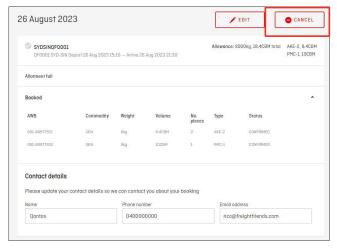


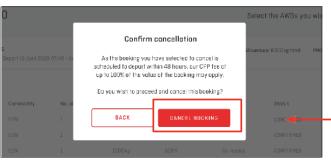
3. Agree to the conditions, then click 'Save changes' to confirm or 'Cancel' to return to the booking.



Cancel allotment bookings

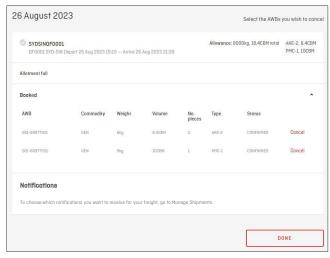
1. After logging in, navigate to Allotment Bookings, select the correct calendar date and click on pencil icon of booking that is to be cancelled. Then, click 'Cancel'.





2. Select AWB

If there are multiple AWBs within the allotment, select the AWB to be cancelled.





Select 'Cancel Booking' to confirm cancellation or 'Back' to return to booking. Cancelling an allotment within 73 hours of departure will result in the capacity being released without charge, but bookings cancelled within 48 hours of departure may be liable for our Capacity Protection Policy fee of up to 100% of the value of the booking.

3. Save cancellation

Click 'Done' to finalise cancellation. The cancellation will be displayed in 'Manage Shipments'.

